

# CARL HANSEN & SØN



PRODUCT DATA SHEET

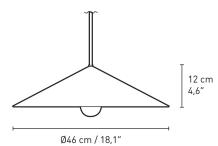
BT1001 PENDANT NO. 1

### CLAUS BONDERUP & TORSTEN THORUP

## BT1001 PENDANT NO. 1

Originally created in the late 1960s, the BT Lighting Series was designed by Danish architects Claus Bonderup and Torsten Thorup. The three designs differ in size and shape but are united by their stylish simplicity and a common feature: a half-mirror light bulb peeking out from under the lamp shades. Revealing the light source in all the designs was a conscious choice for Bonderup and Thorup. As such, the sleek pendants acquire further visual appeal, while the half-mirror bulb reflects the light onto the white interior of the shades, creating indirect lighting.

#### SPECIFICATIONS



Bulb	Dimmable function	n Coro	Cord							Suspension	
Not included	None	3m k	3m black fabric cord: provided with shades in black,, and polished brass							Included	
		3m v	vhite fabric c	ord: provi	ded with wh	ite shade	es				
Recommended light source		Socket	ocket Max watt		Voltage frequency			Electric shock protection		Ingress protection	
Phillips LED: E2	27, 7W, warm white	E27	15W	Max. 22	20-240V/50	-60HZ	Class II		IP20		
Packaging dimensions and weight		Heigh	t Wi	dth	Length	Cbm	Net.	Tara	Gross	Cartons	
		550 n	nm 510	) mm	210 mm	0.05	1.60 kg	1.40 kg	3.00 kg	1/1	
		eassembled									
BT101 Diffuser	Preasser	nbled									

### MATERIALS

Shade:

White powder-coated steel



Black powder-coated steel




Polished brass

# CLAUS BONDERUP & TORSTEN THORUP

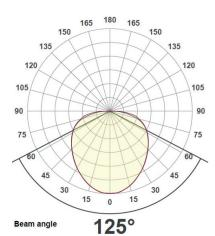
### BT1001 PENDANT NO. 1

#### RECOMMENDED LIGHT SOURCE USED FOR MEASSUREMENTS

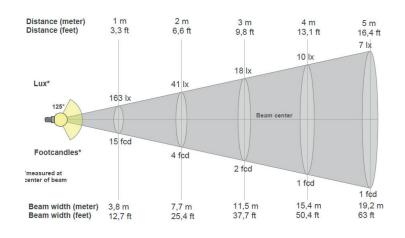


### WITH BT101 DIFFUSER

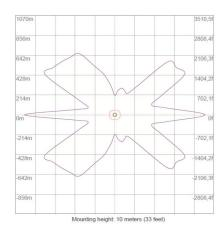


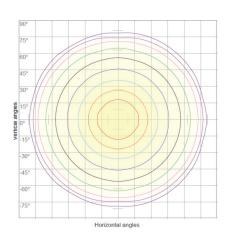


#### FOOTCANDLES



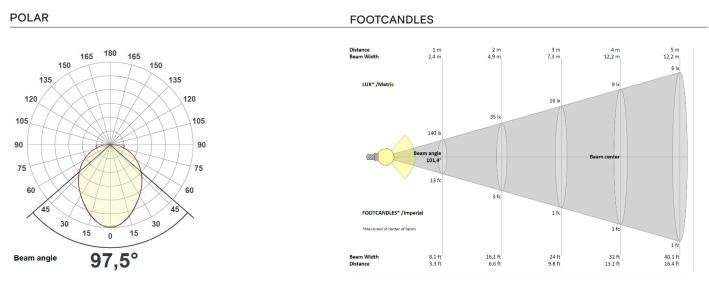
ISO-LUX





CE CE

### WITHOUT BT101 DIFFUSER



ISO-LUX

